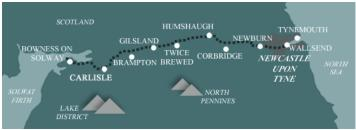


t: 017687 72335

e: info@mickledore.co.uk

w: www.mickledore.co.uk







Hadrian's Wall

Hadrian's Wall Path was opened in 2003 and proved an immediate success with walkers from both the UK and abroad. The route follows the course of northern Europe's largest surviving Roman monument, built on the orders of Emperor Hadrianus between AD122 and AD128 to protect the northern extreme of the Roman Empire.

The path crosses the country coast to coast from Wallsend, near Newcastle, through the rolling border countryside of Northumberland, continuing on to the historic city of Carlisle and finally to the flat plains of the Solway Coast.

Hadrian's Wall Path was the very first National Trail to follow the course of a UNESCO World Heritage Site. To ensure that the integrity of the Wall was in no way compromised, an archaeologist was on hand each time a signpost or waymark was driven into the ground. As a consequence, it took ten years to open Hadrian's Wall to the public. Four years more than it took the 2nd and 6th legions of the Roman Army to build the actual wall. However, anyone who has ever walked the trail will testify, it was well worth all the work.

The most dramatic section of the walk is in the centre, where the landscape is at its most impressive and large stretches of the wall still remain. Here too are some of the best preserved fortresses. It's easy to imagine how these windswept moors would have looked all those years ago as the Wall, punctuated by forts, milecastles and turrets, snaked its way through the undulating Northumberland countryside. This wilderness is bookended by the bustling City of Newcastle on the east, and on the west the breathtakingly beautiful plains at Bowness on Solway, an area of outstanding natural beauty and a haven for birdwatchers.

With the Romans gone, the wall fell into disrepair and much of the stone became the fabric of the churches, abbeys and priories you see today. The Wall's legacy lives on in the names of the towns villages along the line of the route; Wallsend, Wallhouses, Walton and even Oldwall being just a few examples.

Despite a few bumps and hollows, the path itself is considered one of the easier national trails, a route where you can spend a week on well-trodden paths marvelling at the fascinating remains and the stunning scenery around you.





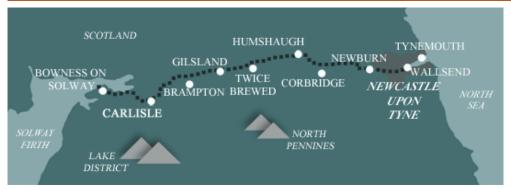




1: 017687 72335

e: info@mickledore.co.uk

w: www.mickledore.co.uk





Summary

Why do this walk?

- Follow the most extensive Roman remains in the world from Coast to Coast.
- Dramatic scenery as the wall hugs the cliffs of the Whin Sill in the central section.
- An easy to follow trail with great accommodation.
- Short breaks available over the best preserved section.

Essential Info

Length	4 - 11 nights				
Full Route Length	82 miles / 132 km				
Shortest Break	24 miles / 38 km				

Grade

Easy to Moderate

Of the National Trails trails we cover, this is the easiest. The route covers rolling countryside and moorlands, but not mountains. Many people with limited walking experience have completed this route.

Terrain: Varied. Urban footpaths for day one, then generally fields and parkland until Housesteads. Moorland up to 350m for the central section, then more fields/parkland to Carlisle, followed by flat coastal plain to Bowness on Solway.

What's it like underfoot? Pretty good. Well maintained paths throughout,

although sections can get a bit muddy in wet weather.

How Much Up & Down? Not too much! Generally rolling countryside with some gentle ups and downs. In the central section there are numerous short steep climbs.

Signposting: Good.

Navigation: Pretty straightforward. Well defined paths, and good signposting.

Route

Wallsend to Newburn

The walk starts in Wallsend in Newcastle upon Tyne, on the site of Segedunum, a fort with an interesting museum. It follows the River Tyne into the city to the redeveloped central quayside, centered on the 'Blinking Eye' Millennium Bridge, which leads to the Baltic Arts Centre and distinct Sage Building. The route continues besides the river to Newburn, on the outskirts of Newcastle.

Newburn to Humshaugh

The route continues pleasantly through the Tyne Valley Country Park before climbing to the hilltop village of Heddon and onwards through rolling countryside. Turrets and milecastles become part of the landscape. The final 2 miles are marked by a descent through pleasant parkland to the North Tyne Valley and the picturesque villages of Wall, Chollerford and Humshaugh, (all of which we use for overnight stops).

Humshaugh to Twice Brewed

The route soon reaches Northumbria National Park and classic Roman Wall country with expansive views and undulating moorland. The route climbs steadily at first, past turrets and a Brocolitia Roman fort; it then becomes more steeply undulating on reaching the Whin Sill escarpment.

The views of open moorland, the South Tyne Valley, the Pennines and of the wall itself following ridges ahead are breathtaking. The route passes the well preserved Housesteads Fort and continues in a similar dramatic fashion to Twice Brewed and on to your accommodation.

Twice Brewed to Gilsland

Twice Brewed is a good place to schedule in a rest day so you have time to explore the Vindolanda or Housesteads Roman forts. The route continues to follow the escarpment, over rugged crags of Winshield, equally as impressive as the previous section. It passes the remains of Great Chester's Fort and the Roman Army Museum and continues to the pretty villages of Greenhead and Gilsland.









t: 017687 72335

e: info@mickledore.co.uk

w: www.mickledore.co.uk





Gilsland to Carlisle

Just after Gilsland the fort of Birdoswald is reached, after which the route continues high above the steep sided Irthington Gorge, before beginning a gradual descent Carlisle at the village of Banks. Rich agricultural landscape and parkland replaces the moorland as the route drops steadily through the villages of Walton and Irthington before reaching the River Eden for the final section into the historic border city of Carlisle. Carlisle's history is very much evident with its cathedral, castle and old city walls.

Carlisle to Bowness-on-Solway

The final section is a complete contrast to all that has gone before; initially along the banks of the Eden and then across the pancake flat salt marshes of the Solway Firth. The mountains of the Lake District are visible to the south and Scotland is just across the water to the north. This expansive estuary is internationally renowned for its thriving bird life and the area has a peaceful charm of its own.

Additional Days

Twice Brewed

Twice Brewed is an excellent place for a rest day - in the middle of the most dramatic section of the wall, and close to the best preserved Roman forts. Vindolanda can take the best part of a day - there are extensive remains, a

comprehensive museum, and often an archeological dig in progress. Housesteads and the Roman Army Museum are also close by.

Carlisle is an historic border city, complete with castle and cathedral. Tullie House Museum has a lot of Roman artefacts and is worth a visit. The cathedral was founded in 1122 and is open every day. The castle has dominated the city for 9 centuries, and also houses a military museum – there are guided tours daily. There are plenty of shops and lots of places to eat or have coffee.

Getting There and Away

Detailed instructions on getting to your first night's accommodation by car, or on foot from the nearest train or bus station, will also be included in the holiday pack on individual accommodation maps.

To view train times please visit trainline.com where you can also purchase tickets in advance. For information on bus timetables please visit traveline.info

Getting There: Holidays starting at Wallsend have the first night in Tynemouth.

By Air: Newcastle International Airport has its own Metro station, the journey

time from the airport to Newcastle Central Station is around 20 minutes, change at Monument for Tynemouth.

By Public Transport: take the east coast main line to Newcastle. From Newcastle Central Station take the metro to Tynemouth (you will need some change for the ticket machine), then follow the instructions on the accommodation map in your holiday pack.

By Road: From the South, head North through the Tyne Tunnel (A19) follow the A19 up to the A1058 coast road, head towards Tynemouth. From Newcastle, head towards the coast on the Coast Road (A1058).

To get to the start of the route at Wallsend to begin your walk:

Take the metro from Tynemouth to Wallsend (approx 7 min). Exit the station and follow Station Road to Buddle Street where you will find Segedunum Museum.

Returning from Bowness on Solway:

Take the bus from Bowness on Solway to Carlisle (approx 45 min) please check for the latest timetable. There is a train station at Carlisle for onwards travel. There is a list of taxi companies in your holiday pack if the bus is not running at an appropriate time for you.









t: 017687 72335

e: info@mickledore.co.uk

w: www.mickledore.co.uk



How our holidays work

We specialise in self guided walks because we think it's the best way to really experience local landscapes, cultures & history. You walk under your own steam, at your own pace, safe in the knowledge that we have organised everything, and help is only a phone call away. We book all you accommodation, move your luggage between overnight stops, provide you with maps and guidebooks, and all the details you need for a successful holiday. You just turn up and walk!

Inbuilt flexibility

Our holidays are designed to be flexible and can therefore be tailored to suit your requirements. If you're looking for something different, or extra, from the holidays described here, give us a ring and we'll do our best to please!

You can start on any day you like. We can arrange extra nights at any of the overnight stops, allowing for rest days or giving you more time to explore the locality. Or you can book part of a walk if you don't have the time to complete the entire distance.

How to Book

Once you have decided which holiday you wish to book, please fill in the form at the back of this brochure and either post or fax it to us. We will get in touch with you shortly afterwards to confirm your holiday details.

Alternatively you can book on our website mickledore.co.uk, or telephone us in office hours.

Accommodation

Good accommodation and friendly hosts are an essential part of any holiday. We make a special effort to find the hidden gems, as well as keeping a close eye on the quality of the more mainstream accommodation.

As well as visiting the accommodation ourselves, we ask all our customers to complete a short evaluation on each night's accommodation, which then gives us an insight in to the day-to-day operation, and lets us spot any potential issues before they become a problem.

The Hadrian's Wall Path includes a great variety of accommodation, including small country hotels, guest houses, bed and breakfasts, farm house accommodation, and Victorian town houses. In selecting the accommodation



we look for helpful, friendly hosts with good quality, characterful accommodation close to the trail.

Single Rooms

We are happy to book single rooms on this walk at a supplement, but can't normally book more than two single rooms for any one group.

What We Provide

All Holidays

Accommodation Overnight Bed and Breakfast accommodation in selected hotels, farmhouses, village inns, guest houses and family B&Bs. Full English or Continental breakfast.

Guidebook A guidebook with route information, maps, photos and background information.

Information of Services Along the Route A comprehensive Service Info sheet, including services such as cash points, banks, post offices, village shops, inns, cafes and taxis.

Maps One waterproof 1:40000 map from Harvey Maps covering the whole route.

Personal Itinerary A personal itinerary setting out each overnight stop, including large scale maps of each accommodation, to ensure you find it easily.









t: 017687 72335

e: info@mickledore.co.uk

w: www.mickledore.co.uk



Emergency Telephone Support If you get in to difficulties during your holiday, we are always available to help, even out of office hours.

15% discount at Cotswold Outdoors We will issue you with a 15% Discount Card valid at all Cotswold Outdoor stores, and online, for the whole year on confirmation of your booking.

Options

Luggage Transport We will transfer your luggage between each overnight stop — leave your luggage at the accommodation when you set off in the morning, it will be moved on to your next B&B. You only need to carry a small day sack with the clothes and provisions you require during the day's walk. We ask you to limit your luggage to one bag per person, up to 18kg.

Packed Lunches Provided for each day's walking and recommended on this holiday as there will not always be a handy shop or cafe on the route.

Off Road Parking If you are travelling by car we can usually arrange off road parking for the duration of your trip. (There may be a small charge for this).

Arrangement of return transport We can also arrange your transfer back to your car, (or advise you when public transport is a better option).



What's not Included

Evening Meals Your evening meal isn't included in the package, but we include full details and recommendations for each evening meal in your itinerary. You will normally be within walking distance of a pub and/ or restaurant, or where there is good food available at the accommodation, we'll book that for you. Allow about £30.00 per night.

Transport to the Start & Away from the Finish

Taxi or Bus transport if you need to miss a stage (but we'll help you organise it if you need help)

Travel Insurance Even if you are based in the UK travel insurance is worth having.

Prices

Detailed prices for all our holidays are available on the website mickledore.co.uk.

About Mickledore

Mickledore Travel is based in Keswick at the heart of the English Lake District. We are one of the leading specialists in self guided walking and cycling holidays in the UK, and provide a friendly, professional and flexible service.

We are walkers and cyclists ourselves, so

it really matters to us that you have a good holiday. We are still a small business, with a lot of local knowledge, and personal enthusiasm for the outdoors. If you've got any queries, we're always happy to help, so don't hesitate to pick up the phone or drop us an email, or call in and see us if you're in Keswick.

We specialise in UK holidays, and by concentrating on what we consider the best routes, we get to know the trails, accommodation, and local area intimately.

- All your accommodation has been carefully selected and is regularly monitored.
- We listen to you and tailor each holiday to meet your requirements.
- We have an excellent level of customer service.
- We have 15 years experience, and very high levels of customer satisfaction.
- Peace of mind help is only ever a telephone call away.
- We are all outdoor enthusiasts we know what makes a good holiday, and we want you to have one!
- 15% discount card for all your outdoor equipment purchases from Cotswold Outdoors.
- 100% financial protection in the very unlikely event of Mickledore's financial failure, you receive a full refund.









1: 017687 72335

e: info@mickledore.co.uk

w: www.mickledore.co.uk





Book With Confidence

Financial Protection

Your payments are fully protected against our financial failure. We are members of the Association of Independent Tour Operators (AITO), and have arranged bonding through ABTA. This means that in the unlikely event of our financial failure, any monies you have paid to us will be refunded. This bonding is fully compliant with the Package Travel Regulations and provides 100% financial protection.

AITO Quality Statement

Mickledore Travel is a member of the Association of Independent Tour Operators. The Association represents Britain's leading independent tour operators. It promotes high levels of professionalism and a shared concern for quality and personal service. The Association encourages the highest standards in all aspects of tour operating.

Mickledore Travel abides by AITO's Code of Conduct and adheres to the Quality Charter which can be viewed at www.aito.com. Visit the website to find out more about the Association or call 020 8744 9280.



Client Feedback

We're proud of our reputation for quality holidays. There are plenty of customer reviews on our Website but here are a couple of comments to give you a flavour:

Would you use Mickledore again? YES, definitely, and speaking to people on the route we learned that you have a good reputation. We had a fabulous and memorable holiday and I can now strike Hadrian's Wall off my bucket list!

Tania Comery, Ilkeston UK

We are arateful for your very p

We are grateful for your very professional service. Everything went smooth and the accommodations were all very nice - perfect for our honeymoon.

Gier Johnsen, Bodo Norway

Can't think of anything to improve. We had a great week. Everything went smoothly and we had no complaints at all. Thank you. When we plan our next walk, your company will be the first place we go to.

Karl Whitfield, Northamptonshire UK

Every arrangement made by Mickledore went smoothly. The hosts and accommodations were extremely well-vetted. We also felt we chose the right tour in terms of distance, the route, and the number of days (including the rest day which we used to much advantage, being

able to take our time at Vindolanda). We found the hike challenging, but not overwhelming and we will highly recommend Mickledore to anyone who considers such tours.

Michael Pesch, Minnesota USA

Everything was great, bags were at every stop on time. You were great at staying in contact. Great choice of accommodation.

Lauren Alley, Merseyside UK

Our walk holiday was superbly organized, I would recommend your company to everyone. Mickledore made this adventure stress free. Overall an amazing experience.

Shawn Chadbourn, Warwickshire, UK

From the start to the end you have understood what we were looking for and delivered it. All places we visited and stayed at were of a very good standard.

Angela Royston

The organisation from start to finish was excellent, with smooth luggage transfers, mostly very high standard B&Bs, good food recommendations and the excellent map and guidebook you provided meant we didn't get lost, A brilliant first experience.

Anonymous, Derbyshire, UK









t: 017687 72335

e: info@mickledore.co.uk

w: www.mickledore.co.uk

The Whole Hadrian's Wall Path

Which Way to Walk the Wall?

We are happy to arrange the walk in either direction. Most people walk from east to west, as described here. This is the way the official guidebook describes the route, but another guidebook offers a description in either direction. Some people prefer starting in the west, as this is the direction of the prevailing wind. However, we often get easterly winds as well, and we think it's good to get the urban bit around Newcastle out of the way early. If you'd like to start in the west, please make a note in the comments section on the booking form.

W	allsend to Bowness in 6 Walking Code: HW7		Wallsend to Bowness in 7 Days Walking Code: HW8			Wallsend to Bowness in 8 Days Walking Code: HW9			
	0	M	km	3 3	M	km	0	M	km
Day 1 Travel to Tynemouth for your first night of accommodation			Travel to Tynemouth for your first accommodation	Travel to Tynemouth for your first night of accommodation			Travel to Tynemouth for your first night of accommodation		
Day 2	Metro Rail to Wallsend then walk to Heddon on the Wall	14	23	Metro Rail to Wallsend then walk to Newburn	11	18	Metro Rail to Wallsend then walk to Newburn	11	18
Day 3	Heddon on the Wall to Humshaugh	16	26	Newburn to Corbridge	Newburn to Corbridge 14 23		Newburn to Corbridge	14	23
Day 4	Humshaugh to Twice Brewed	13	21	Corbridge to Humshaugh	Corbridge to Humshaugh 6 9		Corbridge to Humshaugh	6	9
Day 5	Twice Brewed to Lanercost	15	24	Humshaugh to Twice Brewed 13 21		21	Humshaugh to Twice Brewed	13	21
Day 6	Lanercost to Carlisle	14	23	Twice Brewed to Lanercost	Brewed to Lanercost 15 24		Twice Brewed to Gilsland	10	16
Day 7	Carlisle to Bowness on Solway	16	26	Lanercost to Carlisle	Lanercost to Carlisle 14 23		Gilsland to Irthington	11	18
Day 8	Day 8 Depart from Bowness on Solway after breakfast			Carlisle to Bowness on Solway	16	26	Irthington to Carlisle	9	14
Day 9				Depart from Bowness on Solway breakfast	after		Carlisle to Bowness on Solway	16	23
Day 10						Depart from Bowness on Solway breakfast	after		









1: 017687 72335

e: info@mickledore.co.uk

w: www.mickledore.co.uk

The Whole Hadrian's Wall Path

Walls	send to Bowness in 9 Days Walking Code	Wallsend to Bowness in 10 Days Walking Code: HW11				
		miles	km		miles	km
Day 1	Travel to Tynemouth for your first night of accommod	Travel to Tynemouth for your first night of accommodation				
Day 2	Metro Rail to Wallsend then walk to Ryton	12	19	Metro Rail to Wallsend then walk to Ryton	12	19
Day 3	Ryton to East Wallhouses	13	21	Ryton to East Wallhouses	13	21
Day 4	East Wallhouses to Humshaugh	12	19	East Wallhouses to Humshaugh	12	19
Day 5	Humshaugh to Grindon	9	14	Humshaugh to Grindon	9	14
Day 6	Grindon to Twice Brewed	7	11	Grindon to Twice Brewed	7	11
Day 7	Twice Brewed to Gilsland	10	16	Twice Brewed to Gilsland	10	16
Day 8	Gilsland to Irthington	11	18	Gilsland to Irthington	11	18
Day 9	Irthington to Carlisle	9	14	Irthington to Carlisle	9	14
Day 10	Carlisle to Bowness on Solway	16	23	Carlisle to Burgh by Sands then transfer to Carlisle	9	14
Day 11	Depart from Bowness on Solway after breakfast			Transfer back to Burgh by Sands then walk to Bowness on Solway	7	11
Day 12				Depart from Bowness on Solway after breakfast		











1: 017687 72335


e: info@mickledore.co.uk

w: www.mickledore.co.uk

Hadrian's Wall Highlights: Corbridge to Bowness on Solway

Unless you're really intent on walking the whole official route, this is the most pleasant option if you're looking for a longer walk. It covers nearly the whole route without spending time in the urban areas of Newcastle, where there isn't much of the wall to be seen. Many people choose to miss out the early part of the walk and start at Corbridge.

Corbridge to Bowness in 5 Days Walking Code: HWH6			Corbridge to Bowness in 6 Days Walking Code: HWH7			Corbridge to Bowness in 7 Days Walking Code: HWH8			
		М	km		M km			M	km
Day 1	Day 1 Travel to Corbridge for your first night of accommodation			Travel to Corbridge for your first night of accommodation			Travel to Corbridge for your first night of accommodation		
Day 2	Corbridge to Humshaugh	6	9	Corbridge to Humshaugh	6	9	Corbridge to Humshaugh	6	9
Day 3	Humshaugh to Twice Brewed	13	21	Humshaugh to Twice Brewed	13	21	Humshaugh to Twice Brewed	13	21
Day 4	Twice Brewed to Lanercost	15	24	Twice Brewed to Gilsland 10 16		Twice Brewed to Gilsland	10	16	
Day 5	Lanercost to Carlisle	14	23	Gilsland to Irthington	Gilsland to Irthington 11 18 (Gilsland to Irthington	11	18
Day 6	Carlisle to Bowness on Solway	16	26	Irthington to Carlisle 9 14		Irthington to Carlisle	9	14	
Day 7	Depart from Bowness on Solway after breakfast			Carlisle to Bowness on Solway	16	23	Carlisle to Burgh by Sands then transfer to Carlisle	9	14
Day 8	Day 8			Depart from Bowness on Solway after breakfast			Transfer back to Burgh by 7 11 Sands then walk to Bowness on Solway		
Day 9							Depart from Bowness on Solway breakfast	after	











t: 017687 72335

e: info@mickledore.co.uk

w: www.mickledore.co.uk

Hadrian's Wall Highlights: Corbridge to Carlisle

This version of the Highlights is similar to the holiday above as it misses out the urban area around Newcastle. This holiday finishes at Carlisle as there is little left of the Wall beyond here, although the Solway estuary beyond does have a peaceful charm of its own.

Cor	Corbridge to Carlisle in 4 Days Walking Code: HWC5			Corbridge to Carlisle in 5 Days Walking Code: HWC6			Corbridge to Carlisle in 6 Days Walking Code: HWC7		
		M	km	M km				M	km
Day 1	Day 1 Travel to Corbridge for your first night of accommodation			Travel to Corbridge for your first night of accommodation			Travel to Corbridge for your first night of accommodation		
Day 2	Corbridge to Humshaugh	6	9	Corbridge to Humshaugh	6 9		Corbridge to Humshaugh	6	9
Day 3	Humshaugh to Twice Brewed	13	21	Humshaugh to Twice 13 21 H		Humshaugh to Grindon	9	14	
Day 4	Twice Brewed to Lanercost	15	24	Twice Brewed to Gilsland 10 16 0		Grindon to Twice Brewed	7	11	
Day 5	Lanercost to Carlisle	anercost to Carlisle 14 23		Gilsland to Irthington	11	18	Twice Brewed to Gilsland	10	16
Day 6	Depart from Carlisle after breakfast			Irthington to Carlisle	9	14	Gilsland to Irthington	11	18
Day 7				Depart from Carlisle after breakfast			Irthington to Carlisle	9	14
Day 8							Depart from Carlisle after bre	akfas	t

Best of Hadrian's Wall: Corbridge to Brampton

Cor	Corbridge to Brampton in 4 Days Walking Code: HWB5							
		miles	Km					
Day 1	Travel to Corbridge for your first night of accommodation							
Day 2	Corbridge to Humshaugh	6	9					
Day 3	Humshaugh to Twice Brewed	13	21					
Day 4	Twice Brewed to Gilsland	10	16					
Day 5	Gilsland to Brampton	10	16					
Day 6	Depart from Brampton after breakfast							

Our Best of Hadrian's Wall Walk holidays concentrate on the section between Corbridge and Brampton, the classic section of Hadrian's Wall, where the wall follows the Whin Sill escarpment over rolling countryside. The best preserved sections of the wall are here, as are the best landscapes and views.









t: 017687 72335

e: info@mickledore.co.uk

w: www.mickledore.co.uk

Best of Hadrian's Wall: Corbridge to Gilsland

Со	Corbridge to Gilsland in 3 Days Walking Code: HWB4A							
		miles	Km					
Day 1	Travel to Corbridge for your first night of accommodation							
Day 2	Corbridge to Humshaugh	6	9					
Day 3	Humshaugh to Twice Brewed	13	21					
Day 4	Twice Brewed to Gilsland	10	16					
Day 5	Depart from Gilsland after breakfast							

The best of Hadrian's Wall holidays are popular for those with less time, or who want to concentrate on the most dramatic central section of the walk. Here the landscape is at its most impressive and large stretches of the wall still remain. This holiday has the same itinerary as the Corbridge to Brampton route above, but finishes a day earlier.

Best of Hadrian's Wall: Humshaugh to Gilsland

ŀ	Humshaugh to Gilsland in 3 Days Walking Code: HWB4B								
		miles	Km						
Day 1	Travel to Humshaugh for your first night of accommodation								
Day 2	Humshaugh to Grindon than transfer back to Humshaugh	9	14						
Day 3	Transfer to Grindon then walk to Twice Brewed	7	11						
Day 4	Day 4 Twice Brewed to Gilsland 10 16								
Day 5	Depart Gilsland after breakfast								

This is our shortest route, concentrating exclusively on the section where the wall is intact, and the landscapes are at their most spectacular. Days are short, leaving plenty of time to look around the numerous forts, milecastles, and other Roman remains.









t: 017687 72335

e: info@mickledore.co.uk

w: www.mickledore.co.uk

		Bc	ooking Form				
Contact	Details						
Address:							
Telephone:		Mobile	e / Alternative Tel:				
Email:		Emerç	gency Contact No:				
Your Ho	oliday						
Holiday Name	e:	Holida	y Code:	(Hadrian's W	all: Add an "R" if starting in the West)		
Date of First N	Night:	Date o	of Last Night:				
Party M	embers						
Title	First Name		Last Name		Date of Birth		
Options			Rooms Required:		Rest Days (give date & location)		
Luggage Tr	ransport		No. Double Rooms				
Packed Lur	nches		No. Twin rooms				
Off Street P	Parking (there is normally a charge for this)		No. Single Rooms				
Transfer red	quired (additional charge)		No. Triple Rooms (Double & Single)				
Comments (s	special diets, other requirements, etc):						
Paymen	nt						
Holiday cos	st per person		I enclose a cheque for the deposit value	e (made payable	e to Mickledore Travel Ltd)		
Rest Days			OR please debit my Visa/Visa Debit/N	/lastercard/Mas	tercard Debit/Solo (delete as appropriate)		
Total cost p	per person						
Number in g	group		Valid from:Expires:Security number*:* *The last 3 digits on the back of the card				
Total group	cost		I authorise Mickledore Travel to charg				
Deposit (20% of Total Cost)			 balance 6 weeks before commencem I confirm that the above details are co conditions available on the website. 				
			Signed:		Date:		
Single and	solo supplements will be added where applicable	1.	Name:				
			2% charge for credit cards, no charge	for debit cards			
How did you	ı hear about Mickledore Travel:						